

The DS-16 is a member of the DS series of Electric Encoders™ a product line based on Netzer Precision Motion Sensor proprietary technology. EE products are characterized by features that enable unparalleled performance:

- Low profile (8 mm)
- Hollow, floating shaft
- No bearings or other contact elements
- High resolution and unparalleled precision
- High tolerance to temperature extremes, shock, moisture, EMI, RFI and magnetic fields
- Very low weight
- Holistic signal generation
- Digital interfaces for absolute position

General

Angular resolution	16 bits; 65,536 CPR
Maximum tested static error	≤ 0.035°
Maximum operational speed	4,000 rpm
Measurement range	Single turn
Build In Test - BIT	Optional

Mechanical

Allowable mounting eccentricity	±0.1 mm
Allowable rotor axial motion	±0.1 mm
Rotor inertia	11 gr⋅mm²
Total weight	3.1 gr (without connector)
Outer Ø /Inner Ø/ Height	16 / 4 / 8 mm
Material (stator, rotor)	Ultem™ polymer

The Electric Encoder™ is unique in being holistic, i.e., its output reading is the averaged outcome of the whole area of the rotor, This feature makes the Electric Encoder™ forgiving to mounting tolerances, mechanical wander etc.

The absence of components such as ball bearings, flexible couplers, glass disc, light sources and detectors, along with very low power consumption makes the Electric Encoder™ virtually failure free.

The internally shielded, DC operated Electric Encoder™ includes an electric field generator, a field receiver, a sinusoidal shaped dielectric rotor, and processing electronics.

The output of Electric Encoder[™] is a digital serial with absolute position single turn. The combination of precision, low profile, low weight and high reliability have made Netzer precision encoders particularly suitable to a wide variety of industrial automation applications.


Electrical

Supply voltage	5V ± 10%	
Current consumption	80 mA	
Interconnection	Flex cable, Connector (optional)	

Environmental

EMC	IEC 6100-6-2, IEC 6100-6-4
Operating temperature range	-40°C to +85°C
Sorage temperature	-50°C to +100°C
Relative humidity	98% Non condensing
Shock endurance	Operating: 100 g for 6 ms
Vibration endurance	20 g 10 – 2000 Hz
Protection	IP 40

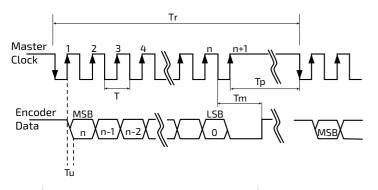




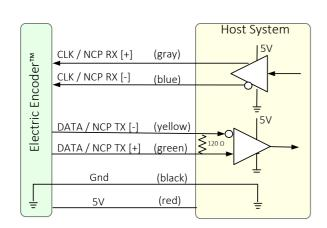


Digital SSi Interface

Synchronous Serial Interface (SSi) is a point to point serial interface standard between a master (e.g. controller) and a slave (e.g. sensor) for digital data transmission.



	Description	Recommendations
n	Total number of data bits	12 - 17
Т	Clock period	
f= 1/T	Clock frequency	0.1 ÷ 5.0 MHz
Tu	Bit update time	200 nsec
Тр	Pause time	26 - ∞ µsec
Tm	Monoflop time	>25 µsec
Tr	Time between 2 adjacent requests	Tr > n*T+26 μsec
fr=1/Tr	Data request frequency	



SSi / BiSS output signal parameters

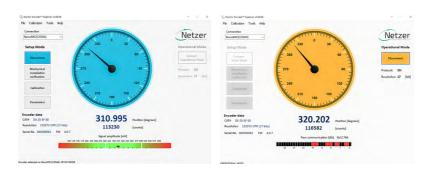
Output code	Binary
Serial output	Differential RS-422
Clock	Differential RS-422
Clock Frequency	0.1 ÷ 5.0 MHz
Position update rate	35 kHz (Optional - up to 375 KHz)

SSi / BiSS interface - connector DF13-6P-1.25H

Clock +	1	Clock	
Clock -	2		
Data -	3	Data	
Data +	4	Ground Power supply	
GND	5		
+5V	6		

Software tools: (SSi / BiSS-C)

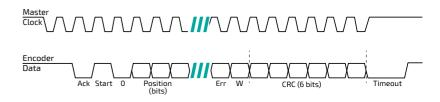
Advanced calibration and monitoring options are available by using the factory supplied <u>Electric Encoder Explorer software</u> This facilitates proper mechanical mounting, offsets calibration and advanced signal monitoring.



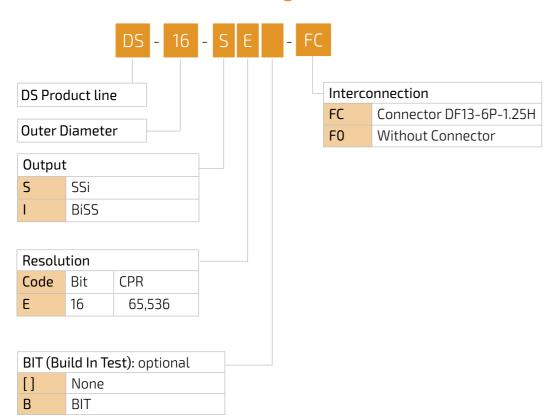



Digital BiSS-C Interface

BiSS-C Interface is unidirectional serial synchronous protocol for digital data transmission where the Encoder acts as "slave" transmits data according to "Master" clock. The BiSS protocol is designed in B mode and C mode (continuous mode). The BiSS-C interface as the SSi is based on RS-422 standards.



Bit #		Description	Default	Length
27	Ack	Period during which the encoder calculates the absolute position, one clock cycle	0	1/clock
26	Start	Encoder signal for "start" data transmit	1	1 bit
25	"0"	"start" bit follower	0	1 bit
824	AP	Absolute Position encoder data		
7	Error	Error (amplitude levels)	1	1 bit
6	Warn.	Warning (non active)	1	1 bit
05	CRC	The CRC polynomial for position, error and warning data is: $x^6 + x^1 + x^0$. It is transmitted MSB first and inverted. The start bit and "0" bit are omitted from the CRC calculation.		6 bits
	Timeout	Elapse between the sequential "start"request cycle's.		25 μs







Related documents

DS-16 User Manual: Mechanical, Electrical and calibration setup.

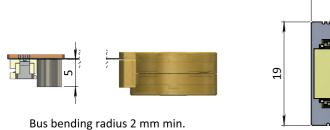
Optional Accessories

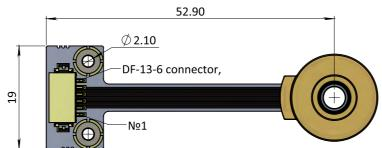
• CB-00682-DS-16 Test - cable from encoder to converter.

Demonstration Kit

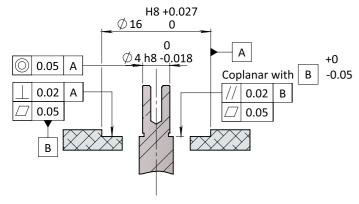
- DKIT-DS-16-SE-FC with SSi interface
- DKIT-DS-16-IE-FC withe BiSS interface Includes, mounted encoder on rotary jig, and RS-422 to USB converter.
- **RJ-16**: DS-16 rotary jig

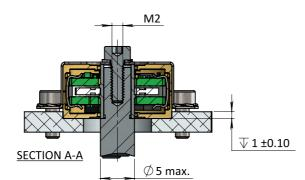
ICD, DS-16 with connector

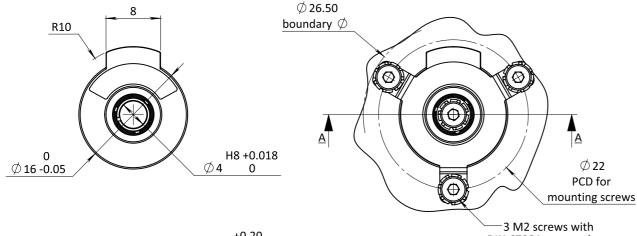


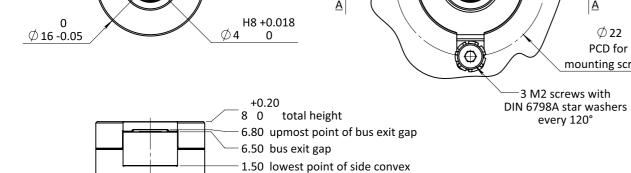


Encoder with flexible connector bus (bottom view).



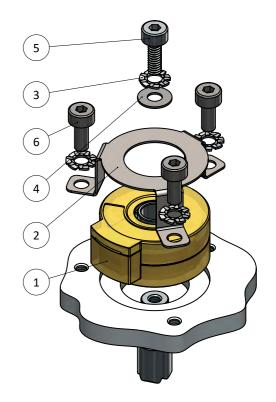






0 bottom surface

for both housing and rotor



No	No Part		Description	QTY.	Torque
1	DS-16-SE-FC	Included	DS-16 encoder with connector	1	-
2	MP-03649	Included	DS-16 Mounting bracket	1	-
3	MP-036491	Included	Star washer, DIN 6798A, M2	4	-
4	MP-01102	Included	Flat washer 125 M2 - ID 2.2	1	-
5	PP00247	Included	Hex socket screw, DIN 912, M2x6	1	0.3 Nm
6	MP-01209	Included	Hex socket screw, DIN 912, M2x5	3	0.2 Nm

Critical dimensions marked with "*"

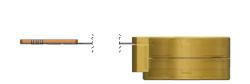
WARNING



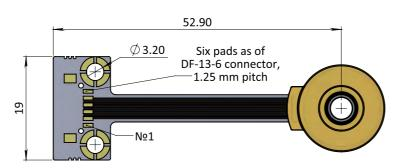
Do not use Loctite or other glues containing Cyanoacrylate. Netzer recommend to use 3M glue - Scotch-Weld™ Epoxy Adhesive EC-2216 B/A.

0.20 x 45° typ. 2

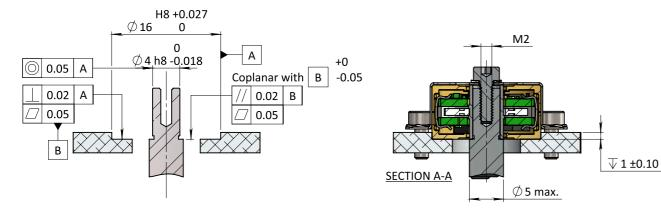
ICD, DS-16 without connector

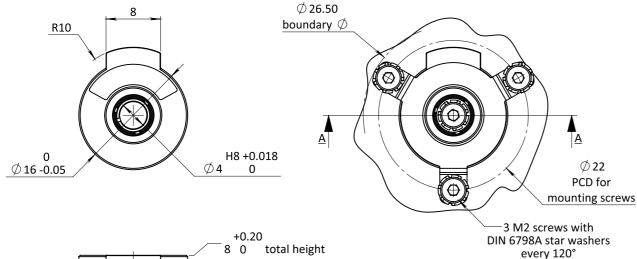


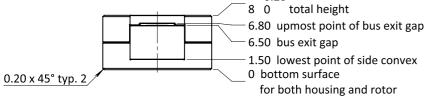
Bus bending radius 2 mm min.

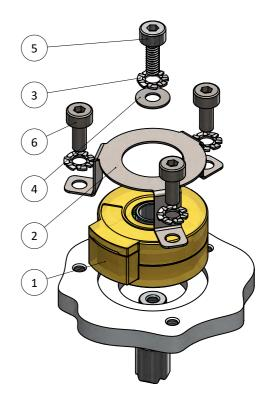


Encoder with flexible connector bus (bottom view).









No	Part		Description	QTY.	Torque
1	DS-16-SE-FC	Included	DS-16 encoder with connector	1	-
2	MP-03649	Included	DS-16 Mounting bracket	1	-
3	MP-036491	Included	Star washer, DIN 6798A, M2	4	_
4	MP-01102	Included	Flat washer 125 M2 - ID 2.2	1	-
5	PP00247	Included	Hex socket screw, DIN 912, M2x6	1	0.3 Nm
6	MP-01209	Included	Hex socket screw, DIN 912, M2x5	3	0.2 Nm

Critical dimensions marked with "*"

WARNING



Do not use Loctite or other glues containing Cyanoacrylate. Netzer recommend to use 3M glue - Scotch-Weld™ Epoxy Adhesive EC-2216 B/A.